

Staggered or simultaneous stirrer start, manual or automated operation is offered by the advanced ADS-PTWS1210 System. It includes an Ismatec Multi Channel Peristaltic Pump and a SA500 UV/VIS Diode Array Spectrophotometer or a any other suitable UV/VIS Photometer with minimum 12-cell changer. The fully automated closed loop Tablet Dissolution Testing System is controlled by the WinDiss32 Software Suite which is fully 21CFR Part 11 compliant.

The PTWS 1210 6+6+2-station Dissolution Bath is equipped with the EPE Auto-Sampling Manifold and a manual Tablet Drop Magazine. The added advantage of the EPE option is that the sampling probes are only in the dissolution medium when sampling is required. The EPE is raised out of the bath after the sampling sequence is complete. This fulfils the other school of thought that sampling probes should only be in the solution for a minimum period so as to avoid unnecessary solution perturbation. Each sampling tube may be fitted with 5 or 10 micron in-line filters so as to avoid the passage of insoluble excipients into the measurement cells inside the spectrophotometer. Using the Tablet Drop Magazine all 12 samples are dropped at the same time into the Dissolution Vessels for simultaneous sampling and measurement. Teflon tubing is connecting the Dissolution Vessels via an 16 channel Peristaltic Pump (IPC16) to the Photometer with its built-in 16 cuvette changer. All instruments are controlled by the WinDiss32 Software which has to be installed to a suitable PC.

As with nearly all sampling systems re-usable in-line filters are attached to the sampling tubes which are only placed in the dissolution vessel while sampling whenever the EPE Sampling System is used. Sampling position, distance and dimensions are according to the USP directive which states that the sampling point must be exactly half way between the dissolution medium surface and the top of the stirring tool (Paddle, Basket or TD cylinder). At the appropriate pre-programmed time the EPE will drive down into sampling position, the

PHARMA TEST AG Siemensstrasse 5 D-63512 Hainburg (GER)



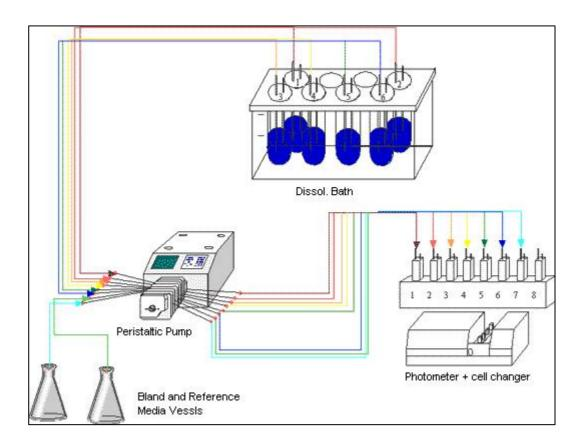


pump will be switched on and the sample tubing lines to the cuvettes are filled. The pump will be stopped and the spectra measured are transferred from the spectrophotometer to the WinDiss32 Software for further processing. Also stirring speed, bath and media temperature (optional), sampling and measuring time are logged.

The ADS 1210 can also be fitted with an optional online temperature monitoring device ITM connected to the EPE system. This will monitor and log the actual media temperature inside the dissolution vessels while sampling.

As the PTWS 1210 is fitted with 12 vessels, then cuvette 14 can be filled with a fresh Reference Standard. Cuvette 13 is connected to vessel 13 which may hold Blank Media. One or both can be measured each time prior to the measurement sequence. This has an advantage in that minor variations in absorbance values encountered over a series of measurements can be compensated for as each set of measurements is made relative to a Reference Standard which has been treated in exactly the same way as the samples. At the end of the pre-programmed sequence, the dissolution / time profile as well as the final concentration of active in solution may be displayed or printed prior to storage.

Operating Principle:







On-line Systems

Using an automated Dissolution System is offering a good number of advantages, such user free sampling, on-line measurement of drug absorbance, accurate sampling timing, precise sampling positioning both either using an inside media sampling probe (insitu) or a removing EPE sampling system which remains only inside the media as long as sampling takes place. Also data correction, using the on-line Standard and/or Blank Media and automated result calculation will save time and offer highest quality data presentation.

This popular configuration is elaborate, but allows real time calculation of results using the new fully 21 CFR Part 11 compliant WinDiss32 software and is by definition PC controlled. The overall structure of both software packages and their programming options is described in our WEB publication called: Dissolution Automation: **Key points for Consideration**

With this multi-cell changer configuration, the basic automation elements are entered into the program structure. This data, once installed will cause the software to further interrogate the user as to the configuration of the automation elements. Taking the spectrophotometer as an example, the program needs information as to whether there is a cuvette changer or not and if so, then is it a 6, 8 way or even 16 way. This is vital information as the Blank Medium has to be compared to the reference cell, and zeroed at the appropriate wavelength. This is done on cell 7, 14 to 16 with an 8- or 16-cell changer as this positions are usually connected to the Blank Media Vessel. The Standard Media (for concentration calculation) is usually in cell 8 or 15 to 16. This means that the medium can be compared to the reference cell and zeroed at the start of each measurement sequence. After the zero has been established the measurement sequence is then cell 8 (Reference), followed by cells 1 to 7 or to 16.

What is an ADS-PTWS1210 system?

The ADS system offers an auto dissolution package incorporating validated systems. A state of the art Dissolution Bath Type PTWS 1210 with 12 vessels. Incorporated tablet drop magazine and removable sampling manifold EPE. A PDA Diode Array SA500 Diode Array UV/VIS spectrophotometer with 16 cell changer of any other branch with a suitable cell changer is possible to be connected into the system if equipped with 16-cell changer, 16 channel peristaltic pump equipped with Ismaprene tubing. Teflon based sampling systems which are transferred from the vessels via the peristaltic pump to the spectrophotometer and the inside flow cells and back to the vessels (closed loop). There will be no cross-contamination ob volume loss due to the individual closed loop system design. Using the PTWS 1210 and EPE Auto Sampling System the sampling probes are being removed after each sampling sequence.

The flow cells which have to be used are available with different path length to suit your measurement needs. Depending on the maximum concentration you will be able to use cells from 20 mm (SA500 only) and common 10mm path length down to 0.1 mm which corresponds to a dilution factor of 1:200 compared to a manual sampling procedure.



The Photometer

We offer different Spectrophotometer Drivers which may be incorporated into the ADS-PTWS1210 Auto Dissolution Test System. Depending on the application the system should be used for the user may select between single beam and double beam Photometers or Diode Array Detectors.

The use of a single or double spectrophotometer is possible if only single or multiple wavelength tests with now timing problem have to be performed. As soon as measuring speed or spectra scanning should be done we recommend the use of a PDA Diode Array UV/VIS Spectrophotometer.

Any of the possible Spectrophotometer Types which can be included needs to be equipped with a 12 to 16-cell changer. The cell compartment should have enough space to connect the required Tubing and allow free movement of the cell changer during operation.

The SA 500 Diode Array Spectrophotometer

If a SA 500 Diode Array Photometer is included into the system all major components are made and supplied by us which mean trouble free and reliable operation during the full live cycle of the system. The SA 500 has a built in 16-cell changer. The cell changer compartment is not covered and is therefore easy to access. Thanks to the cell holder design, all of the installed UV cells are correctly positioned in the light path. The use of fibre optic light transmission allows an optical system design without moving parts. A fibre optic beam coupler eliminates the requirement for mirror switching at the light source (change from D_2 to Tungsten lamp) as found in conventional spectrometers. The overall result is improved reliability and long term system stability.

The cell holder will take flow-cells with a maximum path length of 20 mm and cells with a path length down to 0.1 mm.

The specially developed fibre optic technology used in the SA 500 is combined with a unique diode array detection module to give a unit which features very low energy losses compared with conventional optical systems.

These higher energy levels permit more rapid scanning of the array than is found in more conventional detectors resulting in a much faster scanning capability for a given signal to noise ratio. This is the only technology which allows real time data acquisition of complete spectra at very high speeds, e.g. in ≈12 milliseconds.

WinDiss32 Software

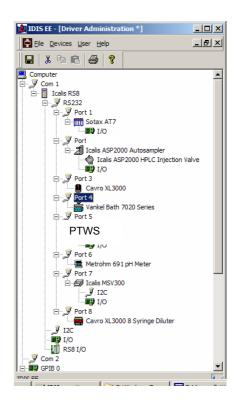
The CFR 21 Part 11 compliant WinDiss32 software drives the system and collects the results. In includes system operation log file, audit trail, user access right administration, password protection and administration, electronic signature, report generator etc. It offers single or multi-component analysis.

The ADS System components are controlled and integrated into WinDiss32 Dissolution Data management software which is used by the worlds largest Pharmaceutical companies.



Driver Linkage with Unique Solution Path Technology

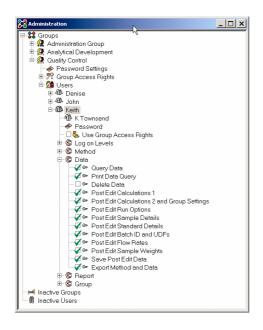
- WinDiss32 Supports a wide range of Baths, Auto samplers, Fraction Collectors, Pumps, and other Detectors
- It uses a Unique Solution Path Technology
- Configuration for different analysis requires no additional reprogramming.
- Support for Closed and Open Loop for UV and HPLC systems.
- WinDiss32 can operate with USP I, II, III and IV methods.
- Expanded capability for HPLC
- Collect and store samples in Auto samplers to perform online dilution, mixing and measurement on the ADS.



Data collection rate:

The user can enter multiple data collection times during the entire dissolution run thus allowing more data points when active dissolves quickly and less towards the end of the profile.

FDA 21 CFR part 11 Compliance



The WinDiss32 Administration allows the system administrator to enter details of users to access the system. The user Logon name, full name and password are configured for each user with Group or individual access rights.

Individual access to the system is by a unique user name and password and the users full name is displayed whenever the user logs on successfully.

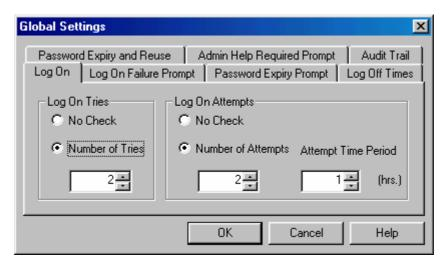
PHARMA TEST AG Siemensstrasse 5 D-63512 Hainburg (GER)



Configurable Centralised Security

The Global Settings allow the administrator to set limits to prevent unauthorised access to the data station, Password expiry, Log Off Times etc for each access level.

These activities can be performed remotely from any WinDiss32 networked workstation.

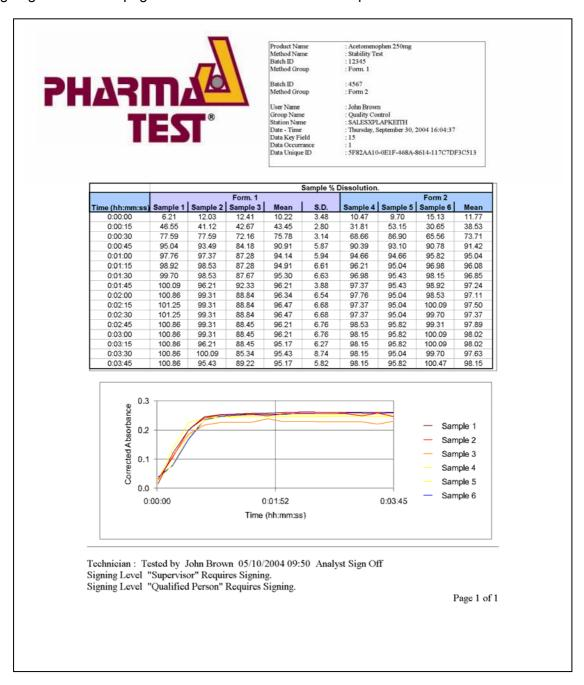


WinDiss32 provides the user with total management of the signing process, from start to finish. This includes configuring the number of signing levels, the Users for each level, Signer Activity and Meaning.



Signing and Reporting Signed Records

Once data is acquired in a Group with signing rights, any report generated will show the signing status for all pages of the record shown on the report.





Dynamic Report Editor

The WinDiss32 report organizer allows users to produce customized reports with the right information by selecting from a combination of objects such as Method Header, Data Tables, Method Parameters, Graphs and the Company Logo.

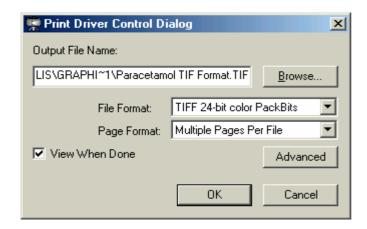
These details may include any parameter measured during the test such as bath Temperature, Paddle speed, Time Intervals as well as Absorbance, Concentration and % Dissolved.

Any number of pages can be selected with automatic page numbering.

Standard Report Format Graphics Printer

WinDiss32 is supplied with a Graphics Printer that provides compliance with 21 CFR Part 11 requirements for "human readable form".

These reports can be circulated, emailed etc., in the safe knowledge that they are non-editable.



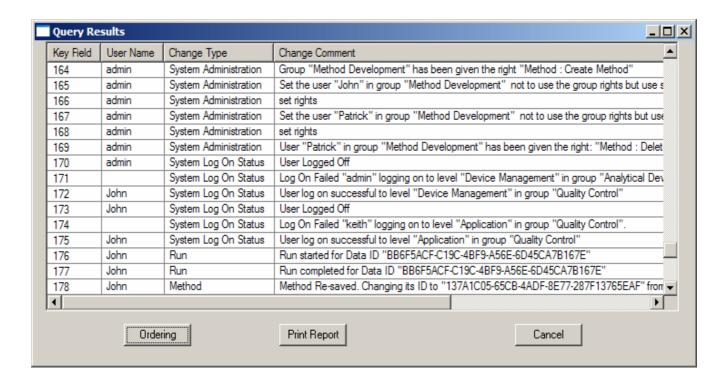
This Graphics Printer can capture any report into TIF, BMP or JPG (JPEG) and save them as electronic files.

The TIF format can save a multiple page report and the Image Viewer supplied automatically displays the printed file image for verification.

User Queryable Audit Trail

WinDiss32 Audit Trail lists all user activity that creates, deletes or modifies; i.e., from logging on and off to editing of method and data records.

This Audit Trail can be queried to limit the volume of information from a search and the results from any search can be printed.



Networking

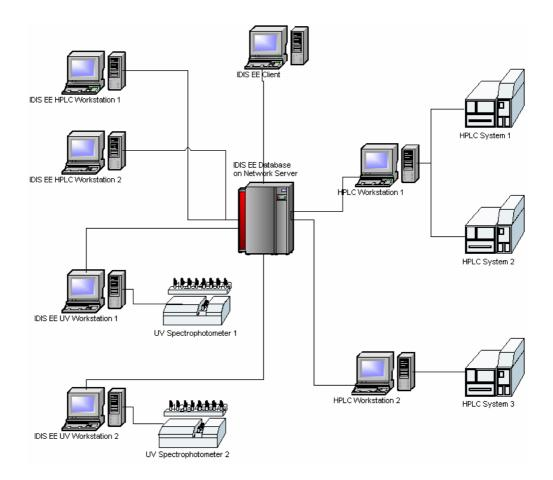
Our networked system provides a central relational database that contains all data (methods and data records) from all WinDiss32 workstations. Details are accessible from any station linked to the networked database.

Each system runs from a workstation PC, as each hardware configuration can be unique.

This configuration allows Data records to be signed remotely by users from clients. For example, it is now possible for analysts and supervisors or managers to view, sign, print etc away from the laboratory area.

PHARMA TEST AG Siemensstrasse 5 D-63512 Hainburg (GER)





Keeping the cost sensible....

We, at Pharma Test have opted to take the work out Spectrophotometer selection and accessory hunting by offering complete upgrade systems for existing Dissolution Baths which have not only differing degrees of sophistication but which also offer affordable options to cover all budgets.

Bath Drivers Available:

PHARMA TEST: PTWS 310, PTWS 600/1200, 610/1210 and DT series Others: Varian, Sotax, Erweka, Distek (ask for details and

models to be included)

Photometer Drivers Available:

PHARMA TEST: SA 500 PDA Diode Array Photometer incl. 8- or 16-cell

changer, T70 Split-Beam UV/VIS Photometer incl. 8-cell

changer

AGILENT: 8453 PDA Diode Array Photometer incl. 8-cell changer

PHARMA TEST AG Siemensstrasse 5 D-63512 Hainburg (GER)



PERKIN ELMER: Lambda 2/10/20 incl. 8-cell changer

Lambda Lambda 25/45 incl. 8- or 16 cell changer

VARIAN: Carry 50 incl. 8- or 18-cell changer

CECIL: CE 2000, 3000, 5000, 6000, 8000 and 9000 series incl.

8-cell changer

JASCO: UV 500 incl. 8-cell changer

BECKMAN: DU 600, DU 7000, DU 9000 series incl. 8-cell changer

ANALYTIK JENA: SPECORD incl. 8 or 16 cell changer

THERMO Scientific: EVOLUTION, incl. cell changer

Technical Data of the spectrometer will be listed in the quotation

Pump Drivers Available:

Ismatec: IPC 8, 16, 24
Watson Marlow: PT-P80, PT-P160
CAT: CAT 8 Piston Pump

Technical Data

PTWS 1210 Dissolution Bath, 1 litre version (2 litre system available too)

Number of Stirring Positions: 12

Stirrer Speed: Adjustable within 25-250 rpm, accuracy ± 1rpm
Stirrer Design: Mono Shaft stirrers and stirring tool adapters. When

immersion depths is set once no need to repeat when

stirrer adapter has to be changed

Vessels: Individually batch coded 1 litre USP/EP graduated glass

vessels

Vessel Centring: Auto-Centring System for each vessel

Thermostat: Built in circulating pump, spring loaded for vibration free

operation and 1000 W heater

Temperature: Adjustable within 25-45.0°C, accuracy ± 0.3°C
Wake Up: Programmable wake-up time including heater start
Vibration Absorber: The water bath is placed onto 4 Vibroban vibration

absorbers, measurable vibration at the vessels less than

0.25 µm displacement

Water Bath: U-shaped Plexiglas water bath with PP cover and drain

cock, built-in water diffuser for faster heating up times 8 stainless steel mono shaft stirrers, 8 stainless steel

Standard Supply includes: 8 stainless steel mono shaft stirrers, 8 stainless steel

Paddle blades, 8 USP glass vessels, depth and centring

gauge,

Sampling System: EPE auto sampling system including 10 micron PP

PHARMA TEST AG Siemensstrasse 5 D-63512 Hainburg (GER)



sinter filter attached to each sampling ferrule
Tubing Installation:
Teflon Tubing using fast connectors, tube into

Teflon Tubing using fast connectors, tube internal diam.

1.0 mm for low volume outside the dissolution vessels manual or automated tablet drop magazine introduces

tablets simultaneously when system ready for test

Cleaning Assistant: Plexiglas plate holding 8 cleaning beakers to be used to

flush all tubing and cells when test is finished

Documentation: Includes User Manual, IQ and OQ Documentation





CAT 8 Piston Pump

Ismatec IPC Pump

Peristaltic Pump IPC 16 channel

Pump Tubing: Ismaprene ENE 021

Pump Speed: adjustable, typical flow rate for dissolution approx. 5

ml/min

Accuracy: depends on pump tubing, usually \pm 5 % of volume rate

Pump Channels: 16

Interface: RS232 or TTL

Documentation: Includes User Manual, IQ and OQ Documentation

CAT 8 Piston Pump

Tablet Magazine:

Number of channels: 8 (2 CAT pumps are requested in this case)

Pump head type: 200VCS

Material: stainless steel, silent version approx. 200 micro litre

Minimum flow rate:

Maximum flow rate:

0.15 ml/min.

20 ml/min.

PHARMA TEST AG Siemensstrasse 5 D-63512 Hainburg (GER) +49 6182 9532-600 +49 6182 9532-650 email@pharma-test

email@pharma-test.de www.pharma-test.com



Accuracy and precision: < 1% over full range, excluding external factors such as

tubing etc.

Pump connection: 1/4-28" UNF for PTFE connectors

Tubing: 1.0 mm ID, 1.6 mm OD PTFE/FEP (tubing not included)

Rinse pump type HPLV 20V is included and is

connected to all 8 pump heads

Interface: RS-232 and I/O port

Documentation: Includes User Manual, IQ and OQ Documentation

SA500 Diode Array Photometer



Optical System

Light Source D₂ and Tungsten lamps

Lifetime: D₂ lamp has a life of approx. 1500 hours

Wavelength Range 190 - 1020 nm

Maximum measurement speed 12 milliseconds / Spectrum

Number of Diodes 1024 **Optical Grating** 248L/mm Spectral Resolution 0.8 nm/Pixel Spectral Bandwidth 1.6 nm Wavelength Accuracy 0.3 nm Wavelength Precision ± 0.07 nm $\pm~2.5~x~10^{-5}~AU$ Noise (at 580nm) **Baseline Drift** 5 x 10⁻⁴ AU < 0.005nm / °C Temperature Drift

Scattered light: < 0.1% @ 340nm (D₂ lamp)

PHARMA TEST AG Siemensstrasse 5 D-63512 Hainburg (GER)



Data Integration: Data integration time approximately 100ms per channel

Flow cell compensation: Work with either absolute or baseline corrected

absorption data

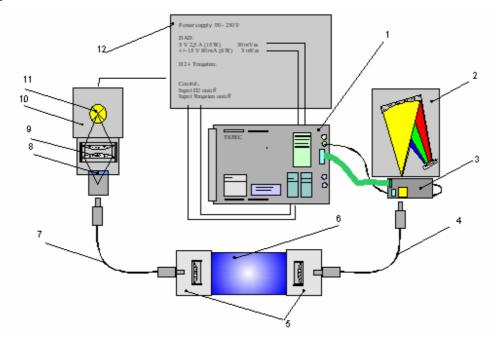
Communication Port: Ethernet and RS232

Multiple Cell Changer: 16 cells (max. path length 10 mm)

Flow Through Cells: 0.1 - 0.2 - 0.5 - 1.0 - 2.0 - 5.0 - 10.0 mm path length

(not included in the supply scope)

Setup



Electronic system

The SA 500 uses a very fast RISC Processor and processes the raw spectral data within the unit. All data storage and post processing is then via an external PC.

Documentation

Includes User Manual, IQ and OQ Documentation

WinDiss32 Software

- Design System components
- Create and file Testing Methods including instrument control data
- Program single ob multiple calibration data
- Select single or multi component analysis
- Read single, multiple wavelength or full scan
- File all data immediately after collecting (no information loss at all)
- Operate Single- or Dual Systems
- Includes User Manual, IQ and OQ Documentation needs to be ordered





Available ADS System Options

- Select other PTA Dissolution Bath or even use existing instruments
- Select other UV/VIS Spectrophotometer having multiple cell changer
- Operate 12 vessel or dual bath systems
- Include Auto Sampler for sample dilution or sample processing prior to injection and measurement

System Validation

System validation can be done using the USP Reference Standard (RS) Tablets and Standards. Supply scope includes full IQ/OQ documentation for the supplied hard ware.

Installation and Qualification

The dissolution system installation and qualification may be performed at installation by a Pharma Test trained engineer or agent. All IQ and OQ paperwork supplied as standard.

Powerful dissolution result reporting software to generate individual report sheets including both results and graphics.

WinDiss32 is installed under Windows NT or 2000, XP™ (GB or US Version)

Other factors influencing Dissolution Rates.

Below are some interesting statistics covering various things which may influence the results of a typical dissolution test run. Some influences are quite small but others, such as degassing the dissolution medium, are quite dramatic (ask for the PT-DDS Medium Degassing and Preparation Instrument brochure):

Factors affecting the PQ results:

Type	Rating	influence degree
Temperature Speed Vibration Centricity Dissolved Gas Media pH Media Contamination Sampling Position	not too significant significant significant reasonable significant reasonable significant not too significant	linear 10-30% 10-40% ± 5-15% ± 50% ± 5-10% ± 5-10%
Camping i Collion	not too significant	± 0 10/0

We reserve the right to make technical changes without any prior notice



